



### Introduction: who we are, our team, our strategy



# The team



## The Management Team



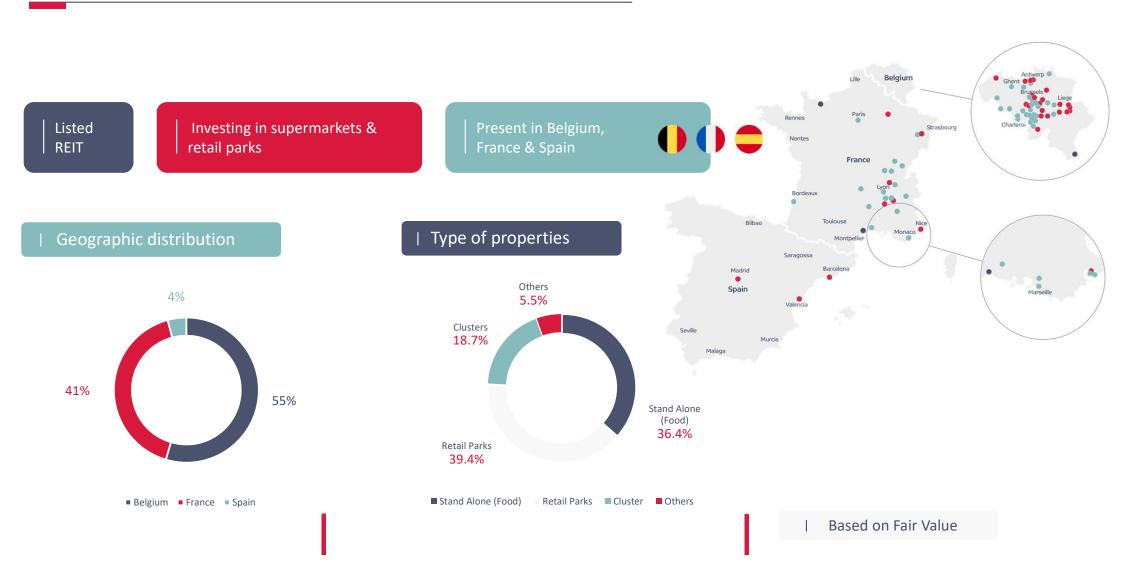


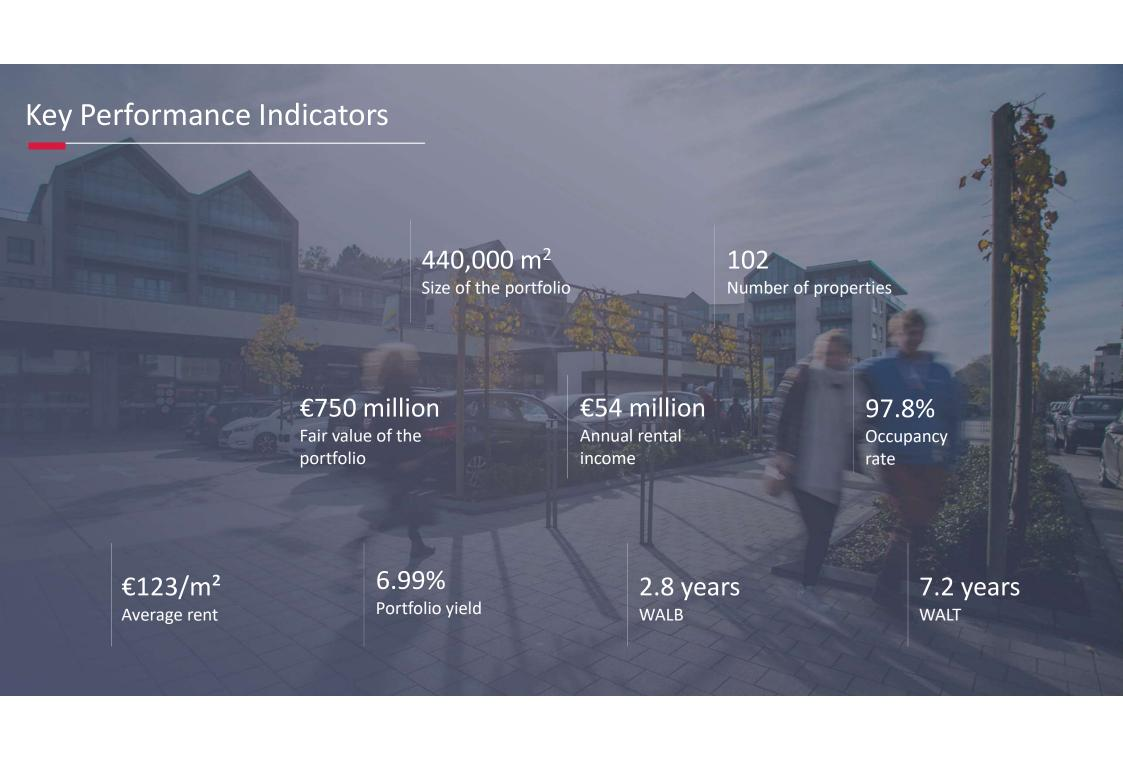






## Geographic distribution & by property type

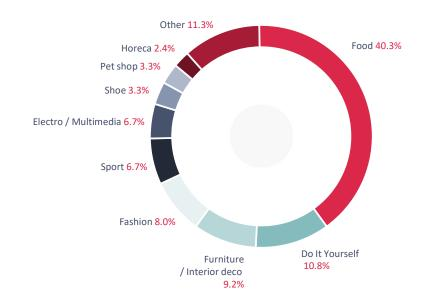


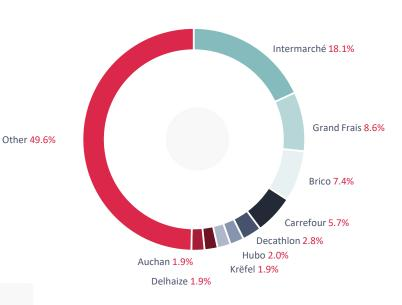


## Retail sector & tenant distribution

#### Sectors

# Tenants





Based on rents

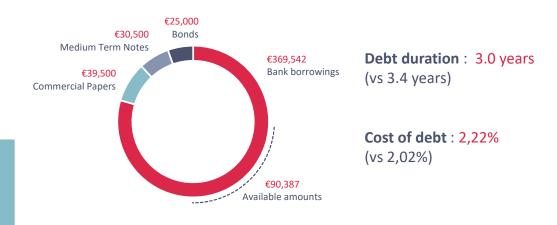
### Financial structure

#### | Key figures (as of 30.09.2024)

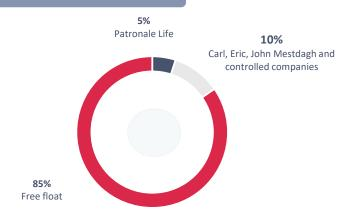
- ✓ Total balance sheet €780.4 million
- ✓ Total financial debt€311.7 million

- ✓ Total equity €442.9 million
- ✓ Debt ratio 42.1%

#### Outstanding debt (as of 30.09.2024)



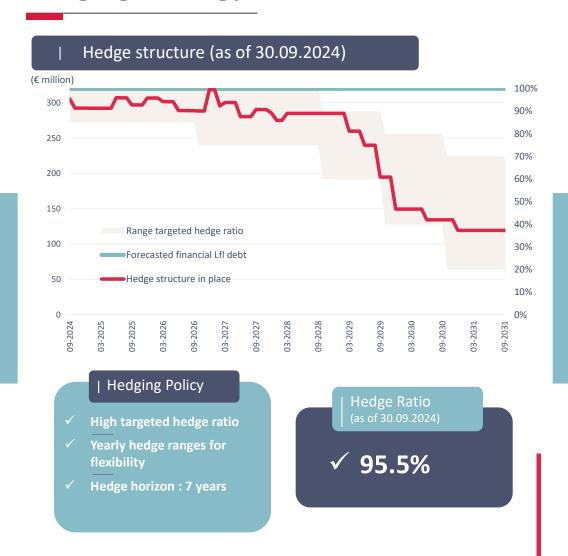
#### Shareholding structure




#### Outstanding debt maturities (as of today)



## Hedging strategy







## Ascencio: Strong Compliance, Stronger Future







Governance & compliance


Legal support for real estate transactions

Lease management

"Legal structures and compliance ensure strong governance, secure real estate operations, and efficient lease management"

# Some key ESG projects








# Bellefleur project


(Couillet – Belgium)





# De Fré project

(Uccle – Belgium)





### We are connected



# Share price & dividend policy

Stock market price: €44,5

## **Dividend evolution**









Ascencio SA

Avenue Jean Mermoz, 1/4 6041 Gosselies

info@ascencio.be +32 (0) 71 91 95 23

www.ascencio.be





